FIREPRO® INTUMESCENT PIPE WRAPS

Fire stop solution for plastic pipe penetrations









Advantages

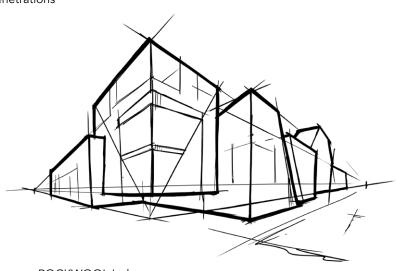
- Simple to install with no mechanical fixings required
- Available to suit pipe sizes up to 160mm O.D.
- Fit most electrical trunking sizes
- Water resistant

Description

Pipe Wraps comprise layers of a graphite based intumescent sheet encapsulated in a polythene sheath. All Pipe Wraps are supplied in correct lengths to suit the pipe diameter.

Applications

- Fire stopping plastic pipe penetrations in walls and floors
- Can be applied to PVC, UPVC, Polypropylene, MDPE & HDPE pipe materials
- Electrical trunking penetrations



Performance

Fire performance

ROCKWOOL Intumescent Pipe Wraps can provide up to 4 hours fire protection to all plastic pipework and electrical trunking where they pass through fire rated walls and floors.

Fire Performance in Masonry Supporting Wall & Concrete Floors

| Maximum Pipe OD (mm) | Maximum Pipe Wall Thickness (mm) | Pipe Wrap Width (mm) | Pipe Wrap Thickness (mm) | Fire Resistance – Integrity (min) | Fire Resistance – Insulation (min) |
|-------------------------|-------------------------------------|-------------------------|-----------------------------|--------------------------------------|---------------------------------------|
| 55 | 7 | 50 | 4 | 120 | 120 |
| 55 | 7 | 50 | 8 | 240 | 240 |
| 82 | 7 | 50 | 8 | 120 | 120 |
| 82 | 7 | 75 | 8 | 240 | 240 |
| 110 | 7 | 50 | 8 | 120 | 120 |
| 110 | 7 | 100 | 8 | 240 | 240 |
| 160 | 7 | 100 | 20 | 240 | 240 |

Product information

| Property | Description |
|-----------------|------------------|
| Pipe Diameter | Up to 160mm O.D. |
| Width | 50, 75 & 100mm |
| Thickness | 4mm |
| Fire Resistance | Up to 4 hours |

Technical information

Standards and Approvals

FIREPRO® Intumescent Pipe Wraps have been tested to BS 476 Part 20:1987.

FIREPRO® Intumescent Pipe Wraps are third party accredited through IFC and Certifire.

Installation


The product is intended to be wrapped around the outside diameter of the pipework or trunking and is secured by means of a self-adhesive strip. The Intumescent Pipe Wrap is then positioned within the compartment wall or floor so that the edge of the product is left exposed at the face of the wall or soffit. The Intumescent Pipe Wrap is then sealed into the structure with ROCKWOOL Firestop Compound (See Figure 1 & 2).

Under fire conditions, the intumescent material expands against the structure and fills the void left by the burnt out plastic.

For walls it may be necessary to fit two wraps depending on the fire risk areas concerned and if the wall thickness exceeds 150mm.

Where pipes are insulated, please refer to the Insulated Fire Sleeve data sheet.

Intumescent Pipe Wraps are used to prevent fire penetration in plastic pipes that pass through walls or floors for a specified period of up to 4 hours. They are manufactured as a sealed unit to the correct length and width to suit the pipe diameter and fire rating.






Figure 1
Intumescent Pipe Wrap sealed into compartment floor with ROCKWOOL Firestop Compound

Figure 2
Intumescent Pipe Wrap sealed into a compartment wall with ROCKWOOL Firestop Compound

Installation instructions

- 1. Check that the pipe surface is clear of mortar.
- **2.** Ensure that the appropriate pipe wrap is installed to suit the outside pipe diameter and required fire rating.
- 3. Wrap around pipe and fix with integral self-adhesive strip.
- **4.** Slide into position ensuring that the bottom edge is exposed in a floor slab and both edges are exposed in a wall. Two wraps may be necessary when the wall thickness exceeds 100mm (See Figure 3).
- 5. Seal the pipe wrap into the structure with ROCKWOOL Firestop Compound.

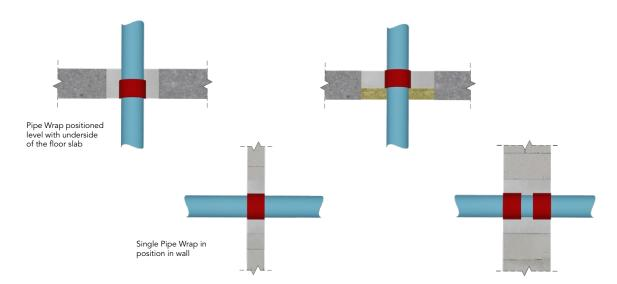


Figure 3

Specification clauses

ROCKWOOL Intumescent Pipe Wraps are associated with the following NBS clauses:

P12 Fire stopping systems


• 375 Pipe Collar – Insulated Wrap

Disclaimers

This product should only be utilised for applications as outlined in the relevant ROCKWOOL product datasheet and in accordance with the relevant ROCKWOOL Fire Resistance Testing. Additionally the product must be installed in accordance with the current ROCKWOOL guidelines. For further information please visit www. rockwool.co.uk or contact our Technical Solutions Team on 01656 868490.

Supporting Information

For further information relating to any aspect of the FirePro range, please refer to the applicable ROCKWOOL standard details at www.rockwool.co.uk or contact the ROCKWOOL technical solution team on 01656 868490 or technical.solutions@rockwool.co.uk.



Sustainability

As an environmentally conscious company, ROCKWOOL promotes the sustainable production and use of insulation and is committed to a continuous process of environmental improvement.

All ROCKWOOL products provide outstanding thermal protection as well as four added benefits:



Fire resistance



Acoustic comfort





Durability

Health & Safety

The safety of ROCKWOOL stone wool is confirmed by current UK and Republic of Ireland health & safety regulations and EU directive 97/69/EC:ROCKWOOL fibres are not classified as a possible human carcinogen.

A Material Safety Data Sheet is available and can be downloaded from www.rockwool.co.uk to assist in the preparation of risk assessments, as required by the Control of Substances Hazardous to Health Regulations (COSHH).

Environment

Made from a renewable and plentiful naturally occurring resource, ROCKWOOL insulation saves fuel costs and energy in use and relies on trapped air for its thermal properties.

ROCKWOOL insulation does not contain (and has never contained) gases that have ozone depletion potential (ODP) or global warming potential (GWP).

ROCKWOOL is approximately 97% recyclable. For waste ROCKWOOL material that may be generated during installation or at end of life, we are happy to discuss the individual requirements of contractors and users considering returning these materials to our factory for recycling.



Interested?

For further information, contact the Technical Solutions Team on 01656 868490 or email technical.solutions@rockwool.co.uk

Visit www.rockwool.co.uk to view our complete range of products and services Copyright ROCKWOOL September 2018.

The ROCKWOOL Trademark

ROCKWOOL® - our trademark

The ROCKWOOL trademark was initially registered in Denmark as a logo mark back in 1936. In 1937, it was accompanied with a word mark registration; a registration which is now extended to more than 60 countries around the word.

The ROCKWOOL trademark is one of the largest assets in the ROCKWOOL Group, and thus well protected and defended by us throughout the world.

If you require permission to use the ROCKWOOL logo for your business, advertising or promotion. You must apply for a Trade Mark Usage Agreement. To apply, write to:

marketcom@rockwool.com.

Trademarks

The following are registered trademarks of the ROCKWOOL Group:

ROCKWOOL®

ROCKCLOSE®

RAINSCREEN DUO SLAB®

HARDROCK®

ROCKFLOOR®

FLEXI®

BEAMCLAD®

FIREPRO®

Disclaimer

ROCKWOOL Limited reserves the right to alter or amend the specification of products without notice as our policy is one of constant improvement. The information contained in this brochure is believed to be correct at the date of publication. Whilst ROCKWOOL will endeavour to keep its publications up to date, readers will appreciate that between publications there may be pertinent changes in the law, or other developments affecting the accuracy of the information contained in this brochure. The applications referred to within the brochure do not necessarily represent an exhaustive list of applications. ROCKWOOL Limited does not accept responsibility for the consequences of using ROCKWOOL in applications different from those described within this brochure. Expert advice should be sought where such different applications are contemplated, or where the extent of any listed application is in doubt.

© ROCKWOOL 2018. All rights reserved.

Photography and Illustrations

The product illustrations are the property of ROCKWOOL ltd and have been created for indicative purposes only.

Unless indicated below, the photography and illustrations used in this guide are the property of ROCKWOOL Limited. We reserve all rights to the usage of these images.

If you require permission to use ROCKWOOL images, you must apply for a Usage Agreement. To apply, write to: marketcom@rockwool.com.

Notes

Notes

Notes

September 2018

ROCKWOOL Limited

Pencoed Bridgend CF35 6NY

Tel: 01656 862 621 info@rockwool.co.uk rockwool.co.uk

